


Journal of Asthma



ISSN: (Print) (Online) Journal homepage: https://www.tandfonline.com/loi/ijas20

# Telemonitoring in patients with asthma: a systematic review

Lida Fadaizadeh, Farnia Velayati & Mohammad Sanaat

To cite this article: Lida Fadaizadeh, Farnia Velayati & Mohammad Sanaat (05 Sep 2023): Telemonitoring in patients with asthma: a systematic review, Journal of Asthma, DOI: 10.1080/02770903.2023.2255267

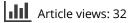
To link to this article: https://doi.org/10.1080/02770903.2023.2255267



Published online: 05 Sep 2023.



🕼 Submit your article to this journal 🗗





View related articles



則 🛛 View Crossmark data 🗹



Check for updates

# Telemonitoring in patients with asthma: a systematic review

Lida Fadaizadeh, MD (D), Farnia Velayati, PhD (D) and Mohammad Sanaat, MSc (D)

Telemedicine Research Center, National Research Institute of Tuberculosis and Lung Diseases (NRITLD), Shahid Beheshti University of Medical Sciences, Tehran, Iran

#### ABSTRACT

**Background:** Monitoring and managing asthma using technology can help increase patient adherence and achieve better asthma control. This study aimed to evaluate the effectiveness of telemonitoring using smartphones and telephone communication compared to usual outpatient clinical evaluation in patients with asthma.

**Data sources:** This systematic review was conducted in 2023. Databases PubMed, Scopus, Web of Science, and the Google Scholar search engine, were searched from 2013 to 2022.

**Data selection:** The selected studies were randomized clinical trials that used telemonitoring in patients with asthma. The quality of the studies was evaluated using the JADAD scale. Data were collected using a data extraction form, and the findings were synthesized narratively. This systematic review was conducted following the PRISMA checklist.

**Results:** Initially, 4,147 articles were found, of which 14 were included in the study. The results showed that in some cases, telemonitoring using smartphones and telephone communication in patients with asthma is effective, while in other studies, its effectiveness was not observed.

**Conclusions:** Telemonitoring using smartphones and telephone communication in patients with asthma can be considered an appropriate strategy to reduce the use of healthcare resources and improve quality of life. However, further studies are recommended to investigate the effectiveness of each of these technologies and their specific outcomes.

#### **ARTICLE HISTORY**

Received 2 July 2023 Revised 20 August 2023 Accepted 30 August 2023

#### KEYWORDS

Telemonitoring; asthma; smartphones; telephone communication

# Introduction

Asthma is a common, chronic, and multifaceted respiratory disease with varying severity that has a significant impact on healthcare costs, loss of work and school days, and mortality (1). Additionally, it is a global health problem in developed and developing societies, with increasing prevalence and treatment costs over the past decades (2). Patients with asthma require frequent medical visits, continuous monitoring, prescription of multiple drugs, and most of them experience various side effects (3). Study findings have shown that self-management in patients with asthma is often poor, with a majority of patients having poor adherence to disease management and treatment (4). Since common asthma care involves clinic visits, during the COVID-19 pandemic, access to healthcare services was severely restricted, and patients were unable to physically visit clinics, resulting in lower adherence rates (1).

Poor adherence jeopardizes treatment effectiveness and is the main factor in uncontrolled disease, life-threatening attacks, and increased use of healthcare resources (5).Empowering patients, which is an effective step toward achieving desirable asthma control, can be implemented using Electronic Health and Telemedicine technologies (3).

Previous studies have stated that Telemedicine is effective in monitoring, follow-up, treatment adherence, reducing respiratory symptoms, and improving the quality of life in patients with asthma (3). Telemonitoring is defined as an automated process for transferring patient health status data from home to healthcare centers and receiving feedback and reminders from service providers (6). This method can empower patients to actively participate in the management of their asthma, and clinical guidelines for asthma, have confirmed the potential for telemonitoring in disease management (4).

**CONTACT** Farnia Velayati Seventi-him@yahoo.com PhD of Health Information Management, Telemedicine Research Center, National Research Institute of Tuberculosis and Lung Diseases (NRITLD), Shahid Beheshti University of Medical Sciences, Tehran, Iran. This article has been corrected with minor changes. These changes do not impact the academic content of the article. © 2023 Taylor & Francis Group, LLC On the other hand, access to the internet and smartphones has increased and is available to a large number of patients in the community (4,7). People carry their smartphones with them almost all the time, and smartphone applications can be a useful tool in telemonitoring asthma (8).

The results of various studies have shown the positive effects of digital interventions and smartphone applications in improving medication adherence, asthma control, and quality of life in children and adolescents, although the effectiveness of these technologies depends on their features (9–11).

Since it is essential to examine the effectiveness of telemonitoring technology, this study was conducted to review the effectiveness of using smartphones and telephone communication compared to the usual outpatient clinical evaluation of patients with asthma.

#### Methods

This systematic review was conducted in 2023 following the PRISMA (Preferred Reporting Items for Systematic Reviews and Meta-Analyses) checklist (12), involving several stages outlined below.

# Search strategy

First, relevant keywords were identified using Medical Subject Headings (MeSH). To increase search sensitivity, a combination of search terms, synonyms, and OR and AND operators was employed. Relevant sources were then searched, including databases, grey literature, and other pertinent references based on the search strategy. The search was performed on PubMed, Scopus, Web of Science, and Google Scholar search engines. The search was limited to English-language articles published between 2013 and 2022. The search strategy was tailored to meet the requirements of each database, and the search strategy for each database is provided in appendix 1. An example of the search strategy is provided below:

#### Inclusion and exclusion criteria

The inclusion and exclusion criteria for the articles were based on PICO criteria and the study type, as follows:

# Population

The study included clinical trials involving individuals of any age group with asthma. Patients with coexisting diseases such as COPD, allergic rhinitis, atopic dermatitis, food allergy, etc., were excluded. Additionally, studies related to parents of patients with asthma or asthma during pregnancy were also excluded. Protocols and other study types such as retrospective studies, cohort studies, and review studies were excluded, although references from review studies were examined. Furthermore, studies with duplicate authors were also excluded.

# Intervention

The study included clinical trials that employed telemonitoring *via* smartphones and telephone communication.

#### Comparison

The study encompassed clinical trials that compared telemonitoring *via* smartphones and telephone communication with usual inpatient and outpatient clinical evaluation.

# Outcome

All clinical and non-clinical outcomes related to the intervention's effectiveness, as well as any outcomes mentioned in the studies, were considered.

#### Screening and data extraction

After conducting the search, resource management was performed using EndNote software version 18, and duplicate references were removed. The screening of studies was carried out in three separate phases based on the title, abstract, and full text of the articles. The reviews were conducted by two researchers (EV) and (M.S), and disagreements in references were resolved by a third researcher (L.F). Once the final articles were determined, a data extraction form was designed, including the author's name, year of publication, country of study, study objective, study method, study population, telemonitoring system, intervention group, control group, and outcome.

#### **Quality assessment**

After data extraction from the final articles, the quality of the selected studies was assessed using the Jadad scale (13,14). This scale consists of an eight-item checklist that scores the quality of randomized clinical trials from zero to one point. To prevent bias during the quality assessment of the articles, the researcher was unaware of the primary information of the article, such as the author's name, country, and year of publication. It should be noted that studies were not excluded based on quality criteria.

#### Data synthesis and analysis

Following data extraction and quality assessment, data summaries were created using data extraction tables. Due to the lack of homogeneity in age groups and reported outcomes, a meta-analysis was not feasible. Consequently, the evidence synthesis and results were presented in a narrative form.

#### Results

The initial search of databases resulted in 4,147 articles. After removing duplicates, 2,052 articles were examined. Upon reviewing the titles, 110 articles were left for further analysis. Finally, after reviewing the abstracts, only 34 articles were considered. The full text of these 34 articles was examined, but 20 articles were excluded based on the inclusion and exclusion criteria (Figure 1).

Out of these 20 articles, study population in six studies (15-20), intervention group in six studies (21-26), control group in three studies (27-29), and outcome in one study (30) did not meet the inclusion and exclusion criteria and were therefore excluded.

Additionally, two studies were not clinical trials (6,31), and two studies were duplicates (32,33). Finally, based on the inclusion and exclusion criteria, 14 articles were selected for further review.

The quality of the 14 selected articles varied, as indicated by the Jadad scale assessment (Table 1). After quality assessment, data from the articles were extracted using the data extraction form and presented in tables (Table 2). Out of the 14 articles, seven were from the United States (34–40) and one was from each of the following countries: Canada (41), Netherlands (42), Australia (43), Slovenia (44), Korea (8), Singapore (45), and China (46).

The findings showed that due to the diversity of the study population, which included children, adolescents, adults, and the elderly, telemonitoring using smartphones and telephone communication for monitoring patients with asthma was performed in various ways, and the method of giving feedback to the patient differed. Moreover, these interventions differed in many aspects, such as intervention goals, number of sessions and intervention duration, and system components for asthma patients. Therefore, due to the heterogeneity between the studies, meta-analysis was not possible, and the results were reported narratively. On the other hand, the diversity of reported outcomes made it challenging to compare results across studies. Some studies only evaluated patient outcomes, while others also included parameters such as feasibility. The summary of study outcomes are presented in Table 2.

Telemonitoring through smartphone applications and phone calls with doctors for patients with uncontrolled asthma, in order to remind and provide feedback about the use of inhaled corticosteroids (ICS) and Short-Acting Beta-Agonists (SABA), showed that the intervention group had a statistically significant increase (p < .01) in the percentage of SABA-free days, while there was no significant increase in the control group (p < .18) (34). Adherence to ICS changed minimally in the intervention group (p=0.40), but there was a significant decrease in the control group (p < .01). Furthermore, telemonitoring through smartphone applications with six modules and telephone follow-ups for children showed that the intervention group had higher adherence and C-ACT scores compared to the control group. During the follow-up period, the average number of school absences and parents missing work were lower in the intervention group, and the diagnosed respiratory infections were lower compared to the control group. Medical costs were also significantly reduced in the intervention group compared to the control group (931 versus 1179 Yuan) (46).

Telemonitoring, which involves the use of email, phone calls, or text messages, did not yield any significant differences in medication adherence (p=0.55) or asthma exacerbations (p=0.61) among adult patients with persistent asthma during the one-year follow-up period (35). Furthermore, there were no notable variations between the intervention and control groups in terms of proportion of days covered (p=0.21), asthma exacerbations (p=0.81) (35).

A web-based application utilizing OpenEHR, automated text message reminders, as well as weekly Peak Expiratory Flow (PEF) and monthly Asthma Control Test (ACT) reminders, coupled with additional follow-up *via* phone or in-person as needed, displayed a slight increase in PEF, forced expiratory volume in 1 s (FEV1), and vital capacity within the intervention group compared to the control group. Nevertheless, these differences were not statistically significant. Additionally, 40 patients (78.4%) reported experiencing at least one positive effect of telemonitoring on their asthma management, and 41 patients (80.4%) expressed interest in continuing the program (44).

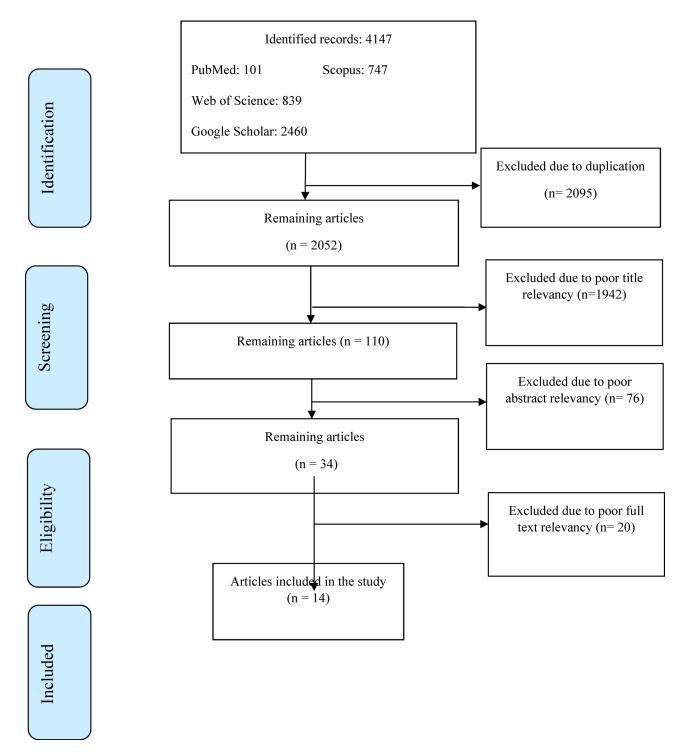


Figure 1. Preferred Reporting Items for Systematic Reviews and Meta-Analyses (PRISMA) flow diagram.

Telemonitoring involving the integration of an inhaler with an electronic monitoring sensor, accompanied by daily text message reminders for using inhaled corticosteroids (ICS) and data transmission *via* a smartphone application, did not result in any significant differences in average adherence between the intervention and control groups (p = 0.73). Moreover, the average change in cACT score during

the 30-day intervention did not exhibit a statistically significant difference between the intervention and control groups (p = 0.16) (37).

In the case of telemonitoring through Short Message Service (SMS), a statistically significant difference (p=0.0001) was observed between the intervention and control groups in terms of the ratio of participants who underwent spirometry during the follow-up

Author Year	Was the research described as randomized?	Was the approach of randomization appropriate?	Was the research described as blinding?	Was the approach of blinding appropriate?	Was there a presentation of withdrawals and dropouts?	Was there a presentation of the inclusion/ exclusion criteria?	Was the approach used to assess adverse effects described?	Was the approach of statistical analysis described?	Total
Nemanic et al. (44)	1	1	0	0	1	1	0	1	5
Baptist et al. (40)	1	1	1	1	1	1	0	1	7
Lv et al. (46)	1	1	0	0	1	1	0	1	5
Patel et al. (36)	1	1	0	0	1	1	1	1	6
Coiera et al. (43)	1	1	1	1	1	1	1	1	8
Johnson et al. (39)	1	1	0	0	1	1	1	1	6
Vasbinder et al. (42)	1	1	1	1	1	1	1	1	8
Prabhakaran and Wei (45)	1	1	0	0	1	1	1	1	6
Kenyon (37)	1	1	0	0	1	1	0	1	5
Cvietusa et al. (35)	1	0	0	0	1	1	0	1	4
Merchant et al. (38)	1	1	0	0	1	1	0	1	5
Ahmed et al. (41)	1	1	0	0	1	1	0	1	5
Kim et al. (8)	1	0	0	0	0	1	0	1	3
Mosnaim et al. (34)	1	1	0	0	1	1	0	1	5

1 stands for the answer "yes", and 0 stands for the answer "no".

period. The intervention group (37/79) had a higher number of registered spirometry cases per patient compared to the control group (8/59) (43). In another study, telemonitoring *via* the eCARE system to monitor patients' asthma symptoms and send medication reminders through SMS did not yield any significant differences between the intervention and control groups in terms of the ratio of patients who had emergency department visits related to asthma or hospitalization (p = 0.85 and p = 0.79, respectively) (45).

In telemonitoring *via* telephone counseling sessions for women, the results showed that those who completed the intervention (six sessions) experienced significant improvements in self-regulation of asthma (p < 0.01) and quality of life (p < 0.01). Furthermore, after completing the intervention, women in the intervention group had a significant reduction in daily symptoms (p < 0.05), asthma control (p < 0.01), unplanned physician visits (p < 0.05), and planned physician visits (p < 0.01) during the 24-month follow-up period (36).

Similarly, in telemonitoring *via* a self-regulation process with telephone sessions for the elderly, the intervention group showed significantly higher scores on the Mini-Asthma Quality of Life Questionnaire (mAQLQ) in the first month (p < 0.001), sixth month (p = 0.031), and twelfth month (p = 0.045) compared to the control group. Additionally, the Asthma Control Questionnaire (ACQ) scores in the intervention group were better than those in the control group in the first month (p < 0.001), sixth month (p = 0.06), and twelfth month (p = 0.07). Moreover, the use of healthcare services was lower in the intervention group, and there was no significant difference in fractional exhaled nitric oxide (FeNO) levels in the sixth month (p = 0.50) and twelfth month (p = 0.90), as well as predicted forced expiratory volume in one second (FEV1%) in the sixth month (p = 0.33) and twelfth month (p = 0.17) (40).

In telemonitoring using the Propeller Health Asthma Platform, which is connected to inhaler sprays and synchronized with smartphones, the results indicated a decrease in the average daily use of Short-Acting Beta-Agonist (SABA) per person in the intervention group compared to the control group (p < 0.001). Additionally, the intervention group showed an increased ratio of days without using SABA (p < 0.01). However, there was no significant difference in the Asthma Control Test (ACT) scores between the two groups in the total study population. Nevertheless, for adults with uncontrolled ACT scores at the beginning of the study, there was a significant improvement (p < 0.05) (38).

Telemonitoring through smartphone applications such as snuCare, which are based on self-management guidelines and provide daily signals to users about their asthma control status, demonstrated good feasibility results. There was a high adherence to the program, with a total of 2,226 signals produced over eight weeks (an average of 1.8 signals per day per patient), indicating proper adherence to snuCare. User satisfaction ratings were also favorable, with an average score of 4 out of 5. Initially, adherence in both groups was similar, but during the study, adherence in the intervention group improved compared to the

Toronometa una seriori seriori per per per per per per per per per per	Country/ year USA 2021	٩ ٢	Study designation	Sample 101 patients	Type of telemonitoring Inhalers with electronic	Intervention group feedback on ICS and	Control group routine care	Outcome The percentage of SABA-free days
mer   programatic andomized   7522 adult   adult   sendiaters ophone   auromated call   usual care   Am     used drift obio   (1-year)   asthma lages   sendiaters ophone   auromated call   usual care   Am     used drift   (1-year)   asthma lages   andomized   auromated call   usual care   Am     used drift   (1-year)   asthma lages   andomized   0der)   addrift   andomized   Am     oute   19   pilot randomized   41 Children with   electronic monitoring   daily text message   Usual care   Am     older)   30-days   andomized   12 Children with daily   ext message   Usual care   Am     off   (30-day)   2-13)   alges   SMS reminders   Usual care   Am     off   (30-day)   2-13)   alges   SMS reminders   Usual care   Am     off   (30-day)   2-13)   Gays and both   Usual care   Am     ontionic   (10-restore   13 Gays and both   Encrotic		self-monitoring wia electronic medication monitoring and smartphone application plus remote clinician feedback influences ICS and SABA use	controlled trial (12 months)	uncontrolled asthma (age 25 to 65 years)	medication monitoring and feedback on ICS and SABA use <i>via</i> a smartphone application and clinician phone calls	SABA use <i>via</i> a smartphone application and clinician phone calls		increased significantly in the treatment group ( $p < .01$ ) and nonsignificantly in the control group ( $p = .18$ ). ICS adherence changed minimally in the treatment group ( $p = .40$ ) but decreased significantly ( $p < .01$ ) in the control group.
pilot randomized 41 Children with daily text message usual care An controlled trial persistent sensor with daily arms received a controlled trial sensor with daily arms received arms and both reminders for controlled trial 2-13) attima (age text message arms received arms controlled trial 2-13) and the message arms received arms received arma controlled trial ≥18 years) (three-month follow-up) [36 Adults (age 5MS reminders 5 MS reminders arms received arma (three-month follow-up)] [36 Adults (age 5MS reminders 5 MS reminders arms received a mod 2 month follow-up)] [38 Adults (age 5MS reminders 5 MS reminders after 1 Usual care Thran Controlled trial ≥18 years) (three-month follow-up)] [38 Adults (age 5 MS reminders after 1 Usual care and 2 month follow-up)] [39 Adults (age 5 MS reminders after 1 Usual care controlled trial 2 month follow-up)] [30 Adults (age 5 MS reminders after 1 Usual care and 2 month follow-up)] [30 Adults (age 5 MS reminders after 1 Usual care controlled trial 2 month follow-up)] [30 Adults (age 5 MS reminders 2 month follow-up)] [30 Adults (age 5 MS reminders after 1 Usual care controlled trial 2 month follow-up)] [30 Adults (age 5 MS reminders after 1 Usual care and 2 month follow-up)] [30 Adults (age 5 MS reminders after 1 Usual care and 2 month follow-up)] [30 Adults (age 5 MS reminders after 1 Usual care and 2 month follow-up)] [30 Adults (age 6 months and 2 month follow-up)] [30 Adults (age 7 month)] [30 Adults (age 7 mont	USA 2020 T	To examine whether giving patients some control over the type of digital communication technology (DCT) used to communicate with them would improve inhaled corticosteroid (ICS) adherence.	ede	7522 adult patients with persistent asthma (ages 18 years and older)	a reminder system sends text or phone reminders		usual care	Among the patients who did provide a DCT preference and stratified by the type of reminder preferred (email, phone, or text), no differences emerged over the 1-year observation period in either medication adherence ( $p = 0.55$ ) or asthma exacerbations ( $p = 0.61$ ). Also, There was no difference in asthma outcomes between the intervention and control groups in the proportion of days covered( $p = 0.21$ ), Asthma medication ratio ( $p = 0.81$ ), add Asthma exacerbations ( $p = 0.77$ ).
Randomized 138 Adults (age SMS reminders after 1 Usual care Thr controlled trial ≥18 years) (three-month follow-up) Single-centre 100 patients A Web-based To receive a reminder Control groups had Thr prospective with asthma, application for via an automated their ongoing of randomized aged 18-75 patients with SMS to send in PEF from their controlled aged 18-75 asthma based on veek and ACT pulmonologist, scores once per had regular month everts and were instructed to month were instructed to measure PEF daily and ACT month).	Kenyon et al. USA 2019 1 (37)	To assess the feasibility of a mobile health, inhaled corticosteroid (ICS) adherence reminder intervention and to characterize adherence in children with persistent asthma	pilot randomi controlled (30-day)	41 Children with persistent asthma (aged 2–13)	electronic monitoring sensor with daily text message reminders	h rs use	Usual care	Analyses demonstrated similar average daily adherence between groups ( $p = 0.73$ ). Also, mean change in cACT score over the 30 days of the intervention was not statistically significantly different between controls and intervention ( $p = 0.16$ ).
Single-centre 100 patients A Web-based To receive a reminder Control groups had The prospective with asthma, application for via an automated their ongoing of randomized aged 18-75 patients with SMS to send in PEF from their asthma care asthma based on values once per from their clinical OpenEHR week and ACT pulmonologist, scores once per had regular month every 3 to 6 months, and were instructed to measure PEF daily and ACT monthly.	F	To evaluate whether targeted SMS reminders to attend an asthma review could improve an asthma action plan	Randomized controlled (three-mor follow-up)	138 Adults (age ≥18years)	SMS reminders		Usual care	There were more recorded instances of spirometry per patient performed during the follow-up period for intervention $(37/79)$ , compared with usual care $(8/59; p < 0.0001)$ .
	F	To test the applicability and potential effects of a telemonitoring of patients with asthma (12-months)	Single-centre prospective randomized controlled clinical	100 patients with asthma, aged 18-75	A Web-based application for patients with asthma based on OpenEHR	To receive a reminder via an automated SMS to send in PEF values once per week and ACT scores once per month	Control groups had their ongoing asthma care from their pulmonologist, had regular appointments every 3 to 6 months, and were instructed to measure PEF daily and ACT monthly.	The compliance of reporting PEF and ACT values through a 12-month period was good and was higher than 80% in 49 of 51 patients. Also, to detect a higher increase in PEF, FEV1 and VC values in the interventional group, than in the control group, but it did not reach statistical significance.

Table 2. Data extracted from articles related to telemonitoring of asthma.

Table 2. Continued.

model in children with asthma
Multicentre randomize controlled (3-month follow-up)
Randomized clinical trial (24-month follow-up)

(Continued)

tive Study design Sample Type of telemonitoring Intervention group Control group Outcome	impact of Randomized 98 adolescents MyMediHealth (MMH) A website and a short Usual care Improvements in self-reported alth (MMH) controlled with asthma – a website and a messaging service medication adherence ( <i>p</i> =.011), e and a study (3 wk) aged short messaging (SMS)- based reminder system transfer ( <i>p</i> =.037), and aging 12–17 years service (SMS)- based reminder system self-efficacy ( <i>p</i> =.016) and reported vith asthma – on medication adherence and a study (3 wk) aged service (SMS)- based reminder system thigh satisfaction with MMH.	44 patients smartphone application reatphone routine care Ferencial   including (snuCare) application reatphone Ferencial   fragile (snuCare) application (snuCare) Ferencial   Asthmatics (snuCare) based on (snuCare) Ferencial   (over 19 years self-management old) signals to the users The signals to the users   about their asthma control status control status Ch	effects of multicentre, 209 children Real-time medication Tailoring SMS Usual care Mean adherence was higher in the medication randomized (aged monitoring (RTMM) reminders with the medication randomized (aged monitoring (RTMM) reminders with the medication randomized (12 months) with short message use of real-time medication to 65.3% versus 57.3% (difference 12.0%, 95% CI message (12 months) - 1.1 years) with short message use of real-time for a strans and for asthma control on controlled trial 4–11 years monitoring (RTMM) controlled trial 4–11 years) with short message use of real-time for a strans 57.3% (difference 12.0%, 95% CI message (12 months) - 1.0%, 95% CI medication to control of a strans control of a stran
	98 wk)	44	ed 200 d trial ns)
Country/ No Author year	Johnson USA 2016 To et al. (39)	10 Kim et al. (8) Korea 2016 To	Vasbinder Netherlands To et al. (42) 2016

Table 2. Continued.

(Continued)

Table 2. Continued.	d. Country/							
unury/ year		Objective	Study design	Sample	Type of telemonitoring	Intervention group	Control group	Outcome
USA 2016 To	To	To evaluate the effectiveness of the Propeller Health Platform for asthma management in a real-world outpatient clinic setting	Randomized Clinical Trial (12 months)	495 participants (ages 5 years and older)	Propeller Health Asthma Platform	Connecting the sensor to the SABA spray and pairing it with the smartphone and web applications and accessing the Propeller Health platform and receiving feedback through it	routine care	The daily mean number of SABA uses per person decreased between the first week and the remainder of the study period ( $\rho$ <.001). Similarly, the proportion of SABAfree days increased for the IG ( $\rho$ < .01). Also, asthma Control Test (ACT) scores were not significantly different between arms in the entire study population, but adults with initially uncontrolled ACT scores showed a significantly larger improvement in the proportion with controlled asthma in IG $\rho$ <
Ahmed et al. Canada To (41) 2016	1 <u></u>	To compare the impact of access to a Web-based asthma self-management patient portal linked to a case-management system (MAP) over 6 months compared with usual care on quality of life	multicenter, parallel, 2-arm, pilot, randomized controlled trial (9-month)	100 participants (aged between 18 and 69years)	customized personal Web-based self-management support systems linked to a case-management system	To use my asthma portal My Asthma Portal (MAP) and monitor and receive feedback regarding current self-management practices	Usual Care	Compared with usual care, participants in the intervention group reported significantly higher asthma quality of life (mean change 0.61), and the change in asthma quality of life for the intervention group between baseline and 3 months (mean change 0.66) was not seen in the control group. No significant differences in asthma quality of life were found between the intervention and control groups at 6 (mean change 0.46) and 9 months (mean change 0.40) and 9 months (mean change 0.40) and 9 months intervention group had a significantly higher proportion of individuals, demonstrating a minimal clinically meaningful improvement compared with the
Baptist et al. USA 2013 To (40)	10	To evaluate an asthma self-regulation intervention for older adults, specifically observing the effects on asthma quality of life (QoL) and asthma control	A randomized, double-blind, controlled trial	70 older adults aged 65 and older with persistent asthma	A self-regulation process with telephone sessions	The personalized intervention followed a self-regulation process with three one-on-one telephone sessions and three in-person group sessions	Routine care	The mAQLQ score was significantly higher in the intervention group at 1, 6, and 12 months. The ACQ was better in the intervention group than in the control group at 1, 6, and 12 months. Healthcare utilization was lower in the intervention group, although no difference was observed in FENO or predicted FEV1%.

control group (p = 0.01). Additionally, changes in the Quality of Life Questionnaire for Adult Korean Asthmatics (QLQAKA) were significant in the intervention group (p = 0.02), but not significant in the control group (p = 0.13).

Telemonitoring through Real-Time Medication Monitoring (RTMM) with short message service (SMS) reminders demonstrated higher average adherence in the intervention group (69.3% versus 57.3%). However, there were no significant differences in the adjusted means of Childhood Asthma Control Test (c-ACT) scores (p = 0.20), Pediatric Asthma Quality of Life Questionnaire (PAQLQ) scores (p = 0.65), and asthma exacerbations (p = 0.43) between the intervention and control groups at the end of the follow-up period. Moreover, the total costs, including the expenses for text messages, medication, physicians, hospitals, and parents' work absence due to illness, were higher in the intervention group from both healthcare (731 euros versus 636 euros) and societal perspectives (1043 euros versus 764 euros), although these differences were not statistically significant (42).

Telemonitoring through the asthma portal My Asthma Portal (MAP) and receiving feedback on current self-management practices revealed no significant difference in the quality of life for individuals with asthma between the intervention and control groups during the three-month (mean change = 0.61), six-month (mean change = 0.39) follow-up period (41).

A study on telemonitoring using MyMediHealth (MMH) – a website and a short messaging service (SMS)-based reminder system – to enhance medication adherence and perceived self-efficacy in adolescents with asthma indicated that the intervention group reported improved self-reported medication adherence (p = 0.01), quality of life (p = 0.03), and self-efficacy (p = 0.01) compared to the control group. The intervention group expressed high satisfaction; however, African American patients had lower usage rates (39).

#### Discussion

Results of this study indicated that telemonitoring through smartphones and telephone communication in patients with asthma employed various methods, ranging from simple approaches such as telephone calls and text messages (35,36,40,43) to more advanced techniques like smartphone applications (34,42,45,46), web-based portals (39,41,44), and the utilization of sensors connected to inhalers, synchronized with smartphones (8,37,38). The effectiveness of these

interventions was assessed using diverse methods. While some studies demonstrated effectiveness and positive outcomes, others did not observe such effects.

The findings from some studies demonstrated that telemonitoring in patients with asthma, utilizing smartphones and telephone communication, resulted in an increased number of days without Short-Acting Beta-Agonists (SABAs) and a reduction in the average daily SABA use per person (34,38). These results were consistent with the findings of Chan et al., which exhibited a significant increase in the percentage of days without SABA in the intervention group (47). Additionally, the findings indicated that older adults exhibited improved asthma control questionnaire scores and required less healthcare when provided with three follow-ups at different time intervals (40). Similarly, the results of Farzandipour et al. demonstrated that self-management of asthma patients using health apps improved asthma control, lung function, and quality of life (48).

Furthermore, the results demonstrated that telemonitoring in patients with asthma, employing smartphones and telephone communication, led to better control of asthma including reduced daily symptoms, decreased unscheduled and scheduled physician visits, improved quality of life, and enhanced patient satisfaction among adolescents and African American women (36,39). These findings align with the results reported by Alquran et al., who found that smartphone applications improved asthma control, medication adherence, and self-efficacy, suggesting that such applications can be effective tools for asthma management, particularly among adolescents, who are the primary users of smartphones (10).

The results of the current study highlight the effectiveness of telemonitoring in treatment adherence outcomes and C-ACT scores in reducing school absences, parental work loss, and diagnosed respiratory infections in the pediatric age group. Additionally, this intervention led to a decrease in medical expenses (46). These results are consistent with those of Ramsey et al., who discovered that digital interventions improved adherence and health outcomes, such as enhanced asthma control, improved quality of life, and reduced healthcare service utilization in children. Thus, telemonitoring holds promise for improving asthma management in children (9).

However, some studies have shown that telemonitoring interventions in patients with asthma using smartphones and telephone communication may not be effective compared to common care in some outcomes and age groups. For instance, several studies indicate that telemonitoring interventions in adults with asthma using smartphones and telephone communication had no effect on peak expiratory flow (PEF), forced expiratory volume in one second (FEV1), and vital capacity (VC). These interventions also did not affect scores on the Childhood Asthma Control Test (c-ACT) and the Pediatric Asthma Quality of Life Questionnaire (PAQLQ) in children (37,42,44). Additionally, they were not effective in reducing emergency department visits or hospitalizations related to asthma (45). Similarly, a study by Stukus et al. demonstrated that mobile health had no impact on emergency department visits, urgent care, or hospitalization in patients with asthma (19).

It appears that the effectiveness of telemonitoring technologies used in patients with asthma through smartphones and phone communication is influenced by their features. For example, text message reminders are the most widely accepted form of technology-based medication reminders and can be relatively easy to implement and support (35). Using text message reminders to commit patients to an action plan in remote and rural areas where asthma care is not easily accessible can be effective (43). However, reminders via text messages alone may not be sufficient for prompt action, which could be particularly important for high-risk pediatric populations and minority groups (37). It may be argued that the use of text message services alone cannot replace common methods of assessing and monitoring patients with asthma and is only effective for patients who forget to take their medication, as it essentially functions as a reminder system (45).

While text messages are considered a useful technology for addressing healthcare disparities, their integration and web-based nature may limit access for some families, particularly those from racial and ethnic minority groups (39).On the other hand, if a smartphone and web-based application are simple and require no additional knowledge, they can encourage patients to regularly monitor their condition.

A simple structured graphical overview of the patient's condition can be a useful tool for continuous patient monitoring. Furthermore, regular feedback and treatment recommendations from healthcare professionals, particularly in cases of asthma exacerbation and when the patient is most vulnerable, are particularly important (44). Creating solutions to engage patients in using such systems and integrating them into their daily activities is crucial (41). For example, in the adolescent age group, the use of tools or system designs that increase motivation, self-efficacy, social support, and skill development can be effective (39).

#### Limitations

Since all the studies were conducted in developed countries, the findings of this study cannot be generalized to developing countries where electronic infrastructure, communication facilities, access to smartphones, and the level of digital literacy vary. Due to the heterogeneity of the study population and outcomes, a meta-analysis was not feasible, and the results were reported narratively. However, efforts were made to accurately report the clinical results from the studies.

# Conclusion

It seems that telemonitoring systems using smartphones and telephone communication and providing feedback can be considered a promising strategy for monitoring, managing, and treating patients with asthma. Nevertheless, it is crucial to ensure that these technologies are accessible and applicable to individuals of all races, age groups, genders, socioeconomic backgrounds, and levels of literacy. Moreover, conducting more high-quality studies and performing separate meta-analyses for each outcome are recommended.

# **Declaration of interest**

The authors report no conflicts of interest. The authors alone are responsible for the content and writing of this article.

### Funding

This work was supported by Telemedicine Research Center affiliated to National Research Institute of Tuberculosis and Lung Diseases Shahid Beheshti University of Medical Sciences, Tehran, Iran.

### ORCID

Lida Fadaizadeh (b) http://orcid.org/0000-0002-0736-2130 Farnia Velayati (b) http://orcid.org/0000-0002-5176-4479 Mohammad Sanaat (b) http://orcid.org/0000-0002-9894-8435

#### References

- 1. Persaud YK. Using telemedicine to care for the asthma patient. Curr Allergy Asthma Rep. 2022;22(4):43–52. doi:10.1007/s11882-022-01030-5.
- Ghozali MT, Satibi S, Ikawati Z, Lazuardi L. The efficient use of smartphone apps to improve the level of asthma knowledge. J Med Life. 2022;15(5):625–630. doi:10.25122/jml-2021-0367.
- 3. Guarnieri G, Caminati M, Achille A, Vaia R, Chieco Bianchi F, Senna G, Vianello A. Severe asthma, telemedicine, and self-administered therapy: listening first

to the patient. J Clin Med. 2022;11(4):960. doi:10.3390/ jcm11040960.

- 4. Metting E, Dassen L, Aardoom J, Versluis A, Chavannes N. Effectiveness of telemonitoring for respiratory and systemic symptoms of asthma and COPD: a narrative review. Life. 2021;11(11):1215. doi:10.3390/life11111215.
- Licari A, Ferrante G, Marseglia GL, Corsello G, La Grutta S. What is the impact of innovative electronic health interventions in improving treatment adherence in asthma? The pediatric perspective. J Allergy Clin Immunol Pract. 2019;7(8):2574–2579. doi:10.1016/j. jaip.2019.08.008.
- Fossati A, Challier C, Dalhoumi AA, Rose J, Robinson A, Perisson C, Galode F, Luaces B, Fayon M. Telehome monitoring of symptoms and lung function in children with asthma. Healthcare. 2022;10(6):1131. doi:10.3390/ healthcare10061131.
- Katwa U, Rivera E. Asthma management in the era of smart-medicine: devices, gadgets, apps and telemedicine. Indian J Pediatr. 2018;85(9):757-762. doi:10.1007/ s12098-018-2611-6.
- Kim M-Y, Lee S-Y, Jo E-J, Lee S-E, Kang M-G, Song W-J, Kim S-H, Cho S-H, Min K-U, Ahn K-H, et al. Feasibility of a smartphone application based action plan and monitoring in asthma. Asia Pac Allergy. 2016;6(3):174–180. doi:10.5415/apallergy.2016.6.3.174.
- Ramsey RR, Plevinsky JM, Kollin SR, Gibler RC, Guilbert TW, Hommel KA. Systematic review of digital interventions for pediatric asthma management. J Allergy Clin Immunol Pract. 2020;8(4):1284–1293. doi:10.1016/j.jaip.2019.12.013.
- Alquran A, Lambert KA, Farouque A, Holland A, Davies J, Lampugnani ER, Erbas B. Smartphone applications for encouraging asthma self-management in adolescents: a systematic review. Int J Environ Res Public Health. 2018;15(11):2403. doi:10.3390/ijerph15112403.
- 11. Hui CY, Walton R, McKinstry B, Jackson T, Parker R, Pinnock H. The use of mobile applications to support self-management for people with asthma: a systematic review of controlled studies to identify features associated with clinical effectiveness and adherence. J Am Med Inform Assoc. 2017;24(3):619-632. doi:10.1093/jamia/ocw143.
- Page MJ, McKenzie JE, Bossuyt PM, Boutron I, Hoffmann TC, Mulrow CD, Shamseer L, Tetzlaff JM, Akl EA, Brennan SE, et al. The PRISMA 2020 statement: an updated guideline for reporting systematic reviews. Rev Esp Cardiol (Engl Ed). 2021;74(9):790–799.
- Chalmers TC, Smith H, Blackburn B, Silverman B, Schroeder B, Reitman D, Ambroz A. A method for assessing the quality of a randomized control trial. Control Clin Trials. 1981;2(1):31–49. doi:10.1016/0197-2456(81)90056-8.
- 14. Jadad AR, Moore RA, Carroll D, Jenkinson C, Reynolds DJ, Gavaghan DJ, McQuay HJ. Assessing the quality of reports of randomized clinical trials: is blinding necessary? Control Clin Trials. 1996;17(1):1–12. doi:10.1016/0197-2456(95)00134-4.
- Chong YY, Mak YW, Leung SP, Lam SY, Loke AY. Acceptance and commitment therapy for parental management of childhood asthma: an RCT. Pediatrics. 2019;143(2):e20181723. doi:10.1542/peds.2018-1723.

- 16. Garbutt JM, Yan Y, Highstein G, Strunk RC. A cluster-randomized trial shows telephone peer coaching for parents reduces children's asthma morbidity. J Allergy Clin Immunol. 2015;135(5):1163–1170.e2. e1-2. doi:10.1016/j.jaci.2014.09.033.
- Kosse RC, Bouvy ML, Belitser SV, de Vries TW, van der Wal PS, Koster ES. Effective engagement of adolescent asthma patients with mobile health-supporting medication adherence. JMIR Mhealth Uhealth. 2019;7(3):e12411. doi:10.2196/12411.
- Fedele DA, Thomas JG, McConville A, McQuaid EL, Voorhees S, Janicke DM, Abu-Hasan M, Chi X, Gurka MJ. Using mobile health to improve asthma self-management in early adolescence: a pilot randomized controlled trial. J Adolesc Health. 2021;69(6):1032– 1040. doi:10.1016/j.jadohealth.2021.06.011.
- Stukus DR, Farooqui N, Strothman K, Ryan K, Zhao S, Stevens JH, Cohen DM. Real-world evaluation of a mobile health application in children with asthma. Ann Allergy Asthma Immunol. 2018;120(4):395–400. e1. +. doi:10.1016/j.anai.2018.02.006.
- Kosse RC, Bouvy ML, de Vries TW, Koster ES. Effect of a mHealth intervention on adherence in adolescents with asthma: a randomized controlled trial. Respir Med. 2019;149:45–51. doi:10.1016/j.rmed.2019.02.009.
- Real FJ, Beck AF, DeBlasio D, Zackoff M, Henize A, Xu Y, Davis D, Cruse B, Klein MD. Dose matters: a smartphone application to improve asthma control among patients at an urban pediatric primary care clinic. Games Health J. 2019;8(5):357–365. doi:10.1089/g4h.2019.0011.
- Tony SM, Abdelrahman MA, Osama H, Elgendy MO, Abdelrahim MEA. The effect of adding a training device and smartphone application to traditional verbal counseling in asthmatic children. Pulm Ther. 2021;7(2):549–562. doi:10.1007/s41030-021-00176-3.
- 23. Tony SM, Abdelrahman MA, Abd Elsalam M, Sameer Shafik M, Abdelrahim MEA. Effect of using acoustic flo-tone training device and its smartphone application on enhancing inhalation technique from metered-dose inhaler with spacer in asthmatic children. Exp Lung Res. 2022;48(7–8):224–238. doi:10.1080/01902148.202 2.2113573.
- 24. Faraji S, Valizadeh S, Sharifi A, Shabazi S, Ghojazadeh M. The effectiveness of telegram-based virtual education versus in-person education on the quality of life in adolescents with moderate-to-severe asthma: a pilot randomized controlled trial. Nurs Open. 2020;7(6):1691–1697. doi:10.1002/nop2.552.
- 25. Saeed H, Abdelrahim MEA, Rabea H, Salem HF. Impact of advanced patient counseling using a training device and smartphone application on asthma control. Respir Care. 2020;65(3):326–332. doi:10.4187/ respcare.06903.
- 26. Voorend-van Bergen S, Vaessen-Verberne AA, Brackel HJ, Landstra AM, van den Berg NJ, Hop WC, de Jongste JC, Merkus PJ, Pijnenburg MW. Monitoring strategies in children with asthma: a randomised controlled trial. Thorax. 2015;70(6):543–550. doi:10.1136/thoraxjnl-2014-206161.
- 27. Raebel MA, Shetterly SM, Goodrich GK, Anderson CB, Bender BG, Wagner NM. Refill reminder preference and inhaled corticosteroid adherence among patients

with asthma. Perm J. 2020;24(5):1-8. doi:10.7812/TPP/ 19.199.

- 28. Whicker J, Walden V, Montalbano L, Ferrante G, Cilluffo G, Gentile M. Targeting quality of life in asthmatic children: the MyTEP pilot randomized trial. Public Health Nurs (Boston, Mass). 2019;153:14–19.
- 29. Halterman JS, Fagnano M, Tajon RS, Tremblay P, Wang H, Butz A, Perry TT, McConnochie KM. Effect of the school-based telemedicine enhanced asthma management (SB-TEAM) program on asthma morbidity: a randomized clinical trial. JAMA Pediatr. 2018;172(3):e174938. doi:10.1001/jamapediatrics.2017.4938.
- 30. Hollenbach J, Simoneau T, Sun Y, Becene I, Almeida S, Langton C, Flores G. Design, methods, and baseline characteristics of a pilot, randomized, controlled trial of the effects of an electronic monitoring device on medication adherence in children with asthma. Contemp Clin Trials Commun. 2021;21:100706. doi:10.1016/j.conctc.2021.100706.
- 31. March C, Gandy K, Domen J, Hamidi S, Chen R, Barach P, et al. Remote patient monitoring effectively assures continuity of care in asthma patients during the COVID-19 pandemic. Telehealth Med Today. 2022;7(5). doi:10.30953/thmt.v7.374.
- 32. Aaron M, Nelson BW, Kaltsas E, Brown RW, Thomas LJ, Patel MR. Impact of goal setting and goal attainment methods on asthma outcomes: findings from an asthma self-management intervention for African American women. Health Educ Behav. 2017;44(1):103–112. doi:10.1177/1090198116637858.
- 33. Merchant R, Inamdar R, Henderson K, Barrett M, Su JG, Riley J, Van Sickle D, Stempel D. Digital health intervention for asthma: patient-reported value and usability. JMIR Mhealth Uhealth. 2018;6(6):e133. doi:10.2196/mhealth.7362.
- 34. Mosnaim GS, Stempel DA, Gonzalez C, Adams B, BenIsrael-Olive N, Gondalia R, Kaye L, Shalowitz M, Szefler S. The impact of patient self-monitoring via electronic medication monitor and mobile app plus remote clinician feedback on adherence to inhaled corticosteroids: a randomized controlled trial. J Allergy Clin Immunol Pract. 2021;9(4):1586–1594. doi:10.1016/j.jaip.2020.10.064.
- 35. Cvietusa PJ, Wagner NM, Shoup JA, Goodrich GK, Shetterly SM, King DK, Raebel MA, Riggs CS, Bender B. Digital communication technology: does offering a choice of modality improve medication adherence and outcomes in a persistent asthma population? Perm J. 2020;25(1):1–1. doi:10.7812/TPP/20.189.
- 36. Patel MR, Song PX, Sanders G, Nelson B, Kaltsas E, Thomas LJ, et al. A randomized clinical trial of a culturally responsive intervention for African American women with asthma. Exp Lung Res. 2017;118(2):212–219.
- Kenyon CC, Gruschow SM, Quarshie WO, Griffis H, Leach MC, Zorc JJ, Bryant-Stephens TC, Miller VA, Feudtner C. Controller adherence following hospital discharge in high risk children: A pilot randomized trial of text message reminders. J Asthma. 2019;56(1):95– 103. doi:10.1080/02770903.2018.1424195.

- Merchant RK, Inamdar R, Quade RC. Effectiveness of population health management using the propeller health asthma platform: a randomized clinical trial. J Allergy Clin Immunol Pract. 2016;4(3):455–463. doi:10.1016/j.jaip.2015.11.022.
- Johnson KB, Patterson BL, Ho Y-X, Chen Q, Nian H, Davison CL, Slagle J, Mulvaney SA. The feasibility of text reminders to improve medication adherence in adolescents with asthma. J Am Med Inform Assoc. 2016;23(3):449–455. doi:10.1093/jamia/ocv158.
- Baptist AP, Ross JA, Yang Y, Song PXK, Clark NM. A randomized controlled trial of a self-regulation intervention for older adults with asthma. J Am Geriatr Soc. 2013;61(5):747–753. doi:10.1111/jgs.12218.
- 41. Ahmed S, Ernst P, Bartlett SJ, Valois M-F, Zaihra T, Paré G, Grad R, Eilayyan O, Perreault R, Tamblyn R, et al. The effectiveness of web-based asthma self-management system, my asthma portal (MAP): A pilot randomized controlled trial. J Med Internet Res. 2016;18(12):e313. doi:10.2196/jmir.5866.
- 42. Vasbinder EC, Goossens LMA, Rutten-van Mölken MPMH, de Winter BCM, van Dijk L, Vulto AG, Blankman EIM, Dahhan N, Veenstra-van Schie MTM, Versteegh FGA, et al. e-Monitoring of Asthma Therapy to Improve Compliance in children (e-MATIC): a randomised controlled trial. Eur Respir J. 2016;48(3):758– 767. doi:10.1183/13993003.01698-2015.
- Coiera E, Mitchell BL, Carter J, Mitchell AE. A randomised controlled trial of SMS reminders for routine asthma care in an Australian general practice. J Med Internet Res. 2019;48(9):626–630.
- Nemanic T, Sarc I, Skrgat S, Flezar M, Cukjati I, Marc Malovrh M. Telemonitoring in asthma control: a randomized controlled trial. J Asthma. 2019;56(7):782– 790. doi:10.1080/02770903.2018.1493599.
- 45. Prabhakaran L, Yap CW, Neo LP, Gan CC, Tham LM, Wong WM, Abisheganaden J, Lim TK. Effectiveness of the eCARE programme: a short message service (SMS) for asthma monitoring. Ann Acad Med Singap. 2018;47(6):233–236. doi:10.47102/annals-acadmedsg. V47N6p233.
- 46. Lv S, Ye X, Wang Z, Xia W, Qi Y, Wang W, Chen Y, Cai X, Qian X. A randomized controlled trial of a mobile application-assisted nurse-led model used to improve treatment outcomes in children with asthma. J Adv Nurs. 2019;75(11):3058–3067. doi:10.1111/ jan.14143.
- 47. Chan AHY, Pleasants RA, Dhand R, Tilley SL, Schworer SA, Costello RW, Merchant R. Digital inhalers for asthma or chronic obstructive pulmonary disease: a scientific perspective. Pulm Ther. 2021;7(2):345–376. doi:10.1007/s41030-021-00167-4.
- Farzandipour M, Nabovati E, Sharif R, Arani MH, Anvari S. Patient self-management of asthma using mobile health applications: a systematic review of the functionalities and effects. Appl Clin Inform. 2017;8(4):1068–1081. doi:10.4338/ACI-2017-07-R-0116.